
B I IV GO

7.		000	
		V	JOURNAL JOURNAL
	Free Space		
	хохо		


B I IV GO




BINGO

	000		
			**
* The state of the	Free Space		
JOURNAL JOURNAL		хохо	
Control of the Contro			

B I IV GO



BINGC



BINGO

JOURNAL THIRD JAMAS			
	The second secon		
7.		Free Space	
		000	хохо

Family Bingo

Set Up + How to Play

#1 Pick some kind of object to mark your squares. Examples: beans, pennies, smarties, wrapped candy, cereal, or any other small items

#2 Give each player a bingo card and markers. Have each player put a marker over their free space.

#3. Call out items from the list below. Each player will cover that item on their card with a marker. Once a player has 5 squares covered, in a row, horizontally, vertically, or diagonally, they call out bingo and win the game.

For the Caller:

You may play this game two different ways.

#1. You may call out the name of the item {ie house} OR

#2. You may call out any letter from the alphabet. There is a picture for each letter of the alphabet on all the cards (except the letter v and q). Have each player mark the picture that start with that letter.

Caller List

{call these items or for a challenge call only the first letter of the item and have the players identify the picture}

a-Apple

b-Bird

c- Car

d-Dump truck

e- Elephant

f-Flower

g-Guitar

h-House

i- Ice cream

j- Journal

k-King

1- Lion

m-Mushroom

n-Neptune

o- Orange

p-Pear

q-None

r-Robot

s-Spaceship

t- Train

u-Umbrella

v- None

w-Whale

x- Xoxo

y-Yellow submarine

z- Zebra dress

Thank You!

Thank You for purchasing this game from Key Lime Digital Designs. If You have any questions please email me at

keylimedigitaldesigngs@gmail.com

Please remember: This game is for PERSONAL USE ONLY.

Please do not reproduce, sell, duplicate, or copy in any way.

© Key Lime Digital Designs 2011